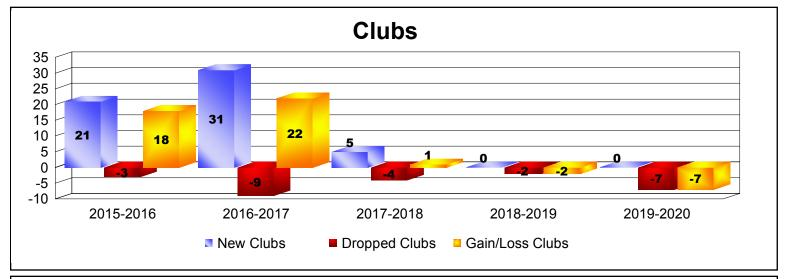
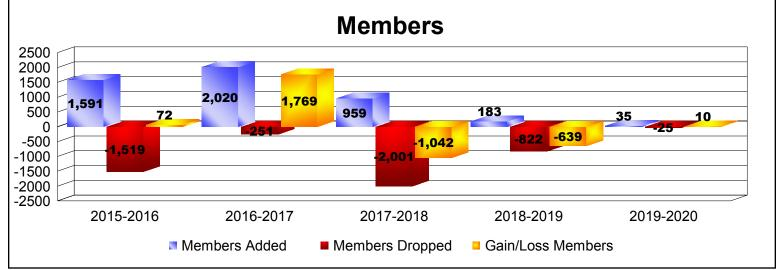
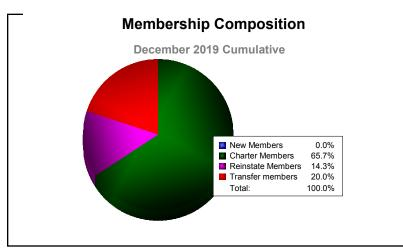
District 386

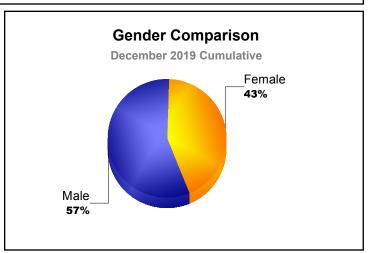
As of December 2019 Cumulative

Year	New Clubs	Dropped Clubs	Gain/ Loss Clubs	New Members	Charter Members	Reinstate Members	Transfer Members	Total Member Added	Total Members Dropped	Gain/ Loss Members
2015-2016	21	-3	18	787	751	25	28	1591	-1519	72
2016-2017	31	-9	22	897	1062	40	21	2020	-251	1769
2017-2018	5	-4	1	619	252	63	25	959	-2001	-1042
2018-2019	0	-2	-2	128	31	3	21	183	-822	-639
2019-2020	0	-7	-7	0	23	5	7	35	-25	10
Average	11	-5	6	486	424	27	20	958	-924	34









MBR0065 Page 1 of 1 1/6/2020 4:34:06AM